



FARMING MADE EASY USING MACHINE LEARNING

Dr. Kandru Arun Kumar

ABSTRACT:

Agriculture is the primary mainstay of the economy in our country. In recent years because of uncertain trends in climate and other fluctuations in the price trends, the price of the crop has varied to a larger level. Farmers remain oblivious of these uncertainties, which spoils the crops and causes massive loss. They are unaware of the crop type which would benefit them most. Due to their limited knowledge of different crop diseases and their specific remedies, crops get damaged. This system is handy, easy-to-use. It provides accurate results in predicting the price of the crop. This framework utilizes Machine Learning's Decision Tree Regression Algorithm to predict crop price. The attributes considered for prediction are rainfall, wholesale price index, month, and year. Consequently, the system gives an advance forecast to the farmers' which grows the speed of profit to them and consequently the country's economy. This system also incorporates other modules like weather forecast, crop recommendation, fertilizer recommendation, and shop, chat portal, and guide are also implemented.

Keywords: crop, forecast, ML.

1. INTRODUCTION:

India being a rural nation, its economy transcendently relies upon agricultural yield development and unified agroindustry items. It is currently quickly advancing towards a specialized turn of events. India now is rapidly progressing towards technical development. Smart farming is changing the face of agriculture in India. Technology can provide a solution to most challenges farmers face. It can help them predict weather more accurately, decrease waste, boost output and increase their profit margins. In the status quo, the

farmers and the consumers find it difficult in the real world to determine the accurate prices of crops without having prior knowledge of the fluctuating trend prices or weather conditions. Accordingly, innovation will end up being helpful to agriculture. The paper aims to predict crop prices in advance. This work is based on finding proper regional datasets that help us in achieving high accuracy and better performance. Our system, Agro-Genius, is using Machine Learning to build the Price Predicting Model.

Associate Professor, Dept. of CSE, Malla Reddy Engineering College (Autonomous), Secunderabad, Telangana State



In the past few years, a lot of fluctuation in the prices of the crop has been seen. This has increased the rate of crop damage produced each year. The main aim of this prediction system is to ensure that the farmers get a better idea about their yield and deal with the value risk. Weather is also highly unpredictable these days. It also affects the crop production. The proposed system will also forecast the weather helping the farmer make correct decisions regarding field ploughing, field harvesting etc. Similarly, fertilizers play an important role. Fertilizers load the soil with the required nutrients that the crops eliminate from the soil. Crop yields and production will be fundamentally decreased if fertilizers are not used. That is the reason fertilizers are utilized to enhance the soil's supplement stocks with minerals that can be immediately assimilated and utilized by crops. Our system will provide fertilizer consumption based on different crops and provide a portal to buy the fertilizers and seeds from the user's location. They can even get the exact location along with the address of the fertilizer and seed shop. The provided fertilizers will get more profit to the farmers on the growing system suggested crop. It will also show the best suited crop based on cultivation date and month and location details. thereby maximizing the yield.

It will provide multilingual and region specific guide books for the farmers. Any farmer who is new to this field and who wishes to gain information from his ancestors but having the same methods documented will be highly beneficial. We have also provided maps for the farmers to gain knowledge. Our system will provide two different types of maps for the farmer to gain the knowledge about how the land and where they should start their farming. Irrigation maps show the irrigated-non irrigated area over the country. Agriculture land view map will provide an overview of agricultural land present in various states of India and help farmers to analyze the non Agricultural land which can further be improved. Maps make the farmers easy to understand they have to just hover on the state they are thinking of starting their farming and they will get the information about that state and they can decide whether they should change the place or should start farming. If the farmers are new in this field it is the best thing for them as the most important thing in farming is to firstly choose the land and place of farming.

Moving in the same direction, our system will incorporate a chat application which helps in information sharing. Often farmers have certain queries which cannot be solved due to their limited knowledge, hence we are building a platform where information can be exchanged. Language can pose as a barrier to the users. Since the majority of non- English speaking farm workers in India are native Hindispeakers, we anticipate that once these resources are developed they might be



translated to other languages as well. Hence, to make the website user friendly, we have provided language translation.

Farmers should know about their location, date of cultivation of their crop. Our system is a web application, which is developed based on machine learning concepts. The proposed system applies machine learning and prediction algorithms like Naive Bayers, Decision Trees and K-Nearest Neighbour to identify the most accurate model and then process it. This in turn will help predict the price of the crop.

2. LITERATURE SURVEY

The following papers focused on predicting crop price using Machine Learning and In providing results. April 2019, exploration targets foreseeing both the cost and benefit of the given harvest before planting. The preparing datasets so acquired give enough bits of knowledge to foresee the suitable cost and request in the business sectors[1]. The authors have predicted the most profitable crops and its expected price during harvesting time according to the location, by predicting different historical raw datasets using different machine learning algorithms. The work shown by Nishiba [2] is the expected utilization of data mining

procedures in foreseeing the harvest yield dependent on the input parameters average rainfall and area of the field. The easy-to-use website page created for anticipating crop yield can be utilized by any client by giving the normal precipitation and region of that place. Different Data Mining techniques are applied to different datasets. This paper can also include certain modules [11] which can help farmers to make certain decisions based on the harvested area or current trends in the market. The system can be extended by visualizing the crop details in a map with details, which will help farmers to view the nearby district cultivation details. Proposed system can be providing enhanced by graphical visualization of predicted prices for better understanding.

This system is proposed to provide help to the farmers for expecting the best amount for their crops and for predicting the best price for the crops. This also helps the farmers to check previous prices of different commodities. The system can predict crops using [9] Random forest, Polynomial Regression and Decision Tree algorithms. The best crop and its required fertilizers make the farmer more confident about the crop and its yield and also our system



will do marketing work [4] by estimating total value of the crop based on current market price. The idea of the system can be extended by adding some extra features to the system like providing a nearby shop location portal for purchasing seeds and fertilizers.

These papers aim at predicting the price and forecast through web application and it runs on efficient machine learning algorithms like using an Autoregressive Integrated Moving Average (ARIMA) model, Traditional ARIMA [6], Support Vector Regression Algorithm[8], and technologies having a general easy to use interface to the clients. The training datasets [7] acquired give sufficient bits of knowledge to foreseeing the appropriate price [10] and request in the markets. The results are displayed as web applications in order that poor farmers can access easily. Models can be improved by integrating this with other departments like horticulture, sericulture, and others towards the agricultural development of our country. Different agriculture departments have various problems in the current time. Incorporating them will not only increase the scope but also help the farmers new to this part of the spectrum. Their work may be expanded by building a framework for suggesting agriculture produce and dispersion for farmers. Utilizing this framework, We ought to get the same accuracy indeed when an information autonomous framework is utilized. Further, can be enhanced by making an android application for the same.

EXICITING SYSTEM:

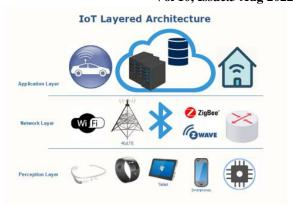
We have used Python for basic programming in all modules. Flask is used for hosting. Socket Programming is used for a chat application. Chart.js is used for visualizing the maps. JavaScript is used for validation purposes.

For Weather Forecast [12] and fertilizer shop location, we have used APIs. Using the selfmade dataset and concept of linear regression in machine learning we have implemented a Crop recommendation model so that a farmer can learn about the best suited crop for a particular region. In Fertilizer Recommendation we have used a dataset for predicting which fertilizer should be used for disease present on crops. Socket programming is used for farmers interaction using provided chat application [3]. Google API is used for providing a multilingual website for ease to read.



PROPOSED SYSTEM:

Agriculture is the primary mainstay of the economy in our country. In recent years because of uncertain trends in climate and other fluctuations in the price trends, the price of the crop has varied to a larger level. Farmers remain oblivious of these uncertainties, which spoils the crops and causes massive loss. They are unaware of the crop type which would benefit them most. Due to their limited knowledge of different crop diseases and their specific remedies, crops get damaged. This system is handy, easy-to-use. It provides accurate results in predicting the price of the This framework utilizes Machine crop. Learning's Decision Tree Regression Algorithm to predict crop price. The attributes considered for prediction are rainfall, wholesale price index, month, and year. Consequently, the system gives an advance forecast to the farmers' which grows the speed of profit to them and consequently the country's economy. This system also incorporates other modules like weather forecast, crop recommendation, fertilizer recommendation, and shop, chat portal, and guide are also implemented.



3. METHODOLOGY

MODULES:

1) New Farmer Signup:

Using this module farmers can signup with application

2) Farmer Login:

Farmer can login to application by using username and password given at signup time and then farmer can select crop name to get its predicted prices in different market. Farmer can view all schemes details launched from the government

3) Admin Login:

Admin can login to application by using 'admin' as username and password and then can add new schemes details

OPERATION:





In above screen server started and now open browser and enter URL



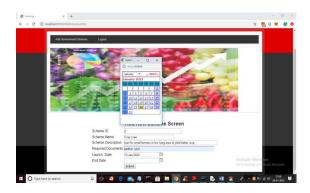
In above screen click on 'Admin Login' link to get below login screen



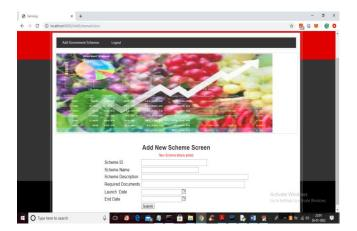
In above screen admin is login and after login will get below screen



In above screen click on 'Add Government Schemes' link to add new schemes



In above screen admin will ad schemes details with start and end date and then click on 'Submit' button to save schemes details

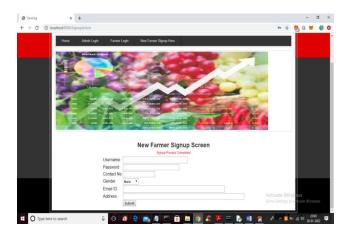


In above screen in red colour text we can see scheme details added and now logout and signup new farmer





In above screen farmer is signup and click on 'Submit' button to complete signup process



In above screen signup is completed and now click on 'Farmer Login' link to get below screen



In above screen farmer is login and click on 'Login' button to get below screen



In above screen farmer can click on 'View Schemes' link to get all schemes details



In above screen all schemes details can be viewed by farmer and now click on 'Predict Crop Prices' link to get below screen

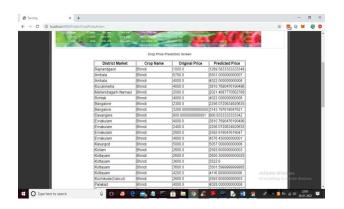


In above screen farmer can select desired crop and then click on 'Predict Crop Prices' link to get below prediction

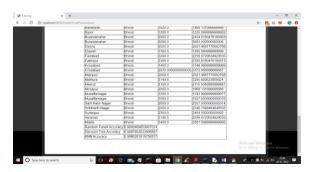




In above graph red line represents Original prices and green line represents predicted prices and by seeing above graph farmer can understand what is current price and what will be future price and now close above graph to view predicted values



In above screen first column represents 'district market name' and second column represents 'Crop Name' and third column represents 'Original Crop Price' and fourth column represents "predicted prices' using Machine learning algorithms and now scroll down above screen to view machine learning algorithms predicted accuracy



In above screen in last 3 lines we can see Random forest, KNN and decision tree prediction accuracy.

Similarly you can select any crop and get prediction prices

Note: some crop contains only 3 or 4 records so prediction may not be correct as to train we need minimum 50 to 100 records. Here bhindi and coriander crop contains more records

CONCLUSION

This project is undertaken using machine learning and evaluates the performance by using KNN, Naive Bayes, and Decision Tree algorithms. In our proposed model among all the three algorithm Decision Tree gives the better yield prediction as compared to other algorithms

As most extreme sorts of harvests will be secured under this system, farmers may become more acquainted with the yield which may never have been developed. The work exhibited the expected utilization of machine learning methods in foreseeing the harvest cost dependent on the given attributes. The created web application is easy to understand and the testing accuracy is over 90%.

REFERANCES

[1] Rachana, Rashmi, Shravani, Shruthi, Seema Kousar, Crop Price Forecasting System Using Supervised Machine Learning Algorithms, International Research Journal of Engineering and Technology (IRJET), Apr 2019





- [2] Nishiba Kabeer, Dr.Loganathan.D, Cowsalya.T, Prediction of Crop Yield Using Data Mining, International Journal of Computer Science and Network, June 2019
- [3] J. Vijayalakshmi, K. PandiMeena, Agriculture TalkBot Using AI, International Journal of Recent Technology and Engineering (IJRTE), July 2019
- [4] Gamage, A., & Kasthurirathna, D. Agro-Genius: Crop Prediction Using Machine Learning, International Journal of Innovative Science and Research Technology, Volume 4, Issue 10, October 2019
- [5] Vohra Aman, Nitin Pandey, and S. K. Khatri. "Decision Making Support System for Prediction of Prices in Agricultural Commodity." 2019 Amity International Conference on Artificial Intelligence (AICAI). IEEE, 2019.
- [6] Nguyen, Huy Vuong, et al. "A smart system for short-term price prediction using time series models." Computers & Electrical Engineering 76 (2019)
- [7] Sangeeta, Shruthi G, Design And Implementation Of Crop Yield Prediction Model In Agriculture, International Journal Of Scientific & Technology Research Volume 8, Issue 01, January 2020
- [8] Rohith R, Vishnu R, Kishore A, Deeban Chakkarawarthi, Crop Price Prediction and

- Forecasting System using Supervised Machine Learning Algorithms, International Journal of Advanced Research in Computer and Communication Engineering, March 2020
- [9] Naveen Kumar P R, Manikanta K B, Venkatesh B Y, Naveen Kumar R, Amith Mali Patil, Journal of Xi'an University of Architecture & Technology, 2020.
- [10] Kumar, Y. Jeevan Nagendra, et al. "Supervised Machine learning Approach for Crop Yield Prediction in the Agriculture Sector." 2020 5th International Conference on Communication and Electronics Systems (ICCES). IEEE, 2020.
- [11] Pandit Samuel, B.Sahithi , T.Saheli , D.Ramanika , N.Anil Kumar, Crop Price Prediction System using Machine learning Algorithms, Quest Journals Journal of Software Engineering and Simulation, 2020